



Cree[®] XLamp[®] CXA1507 LED



PRODUCT DESCRIPTION

The XLamp CXA1507 LED array expands Cree's family of highflux, multi-die arrays in a smaller, platform. easy-to-use With XLamp lighting-class reliability, the CXA1507's small, uniform emitting surface enables both directional and non-directional lighting applications including lamp retrofit and luminaire designs. Available in 2-step and 4-step color consistency, and featuring a 9-mm optical source, the CXA1507 brings new levels of flux and efficacy to this form factor.

FEATURES

- Available in ANSI white bins as well as 4-step and 2-step EasyWhite bins at 2700K, 3000K, 3500K, 4000K and 5000K CCT
- 80 and 90 minimum CRI options
- Forward voltage: 37 V
- 85 °C binning and characterization
- Maximum drive current: 375 mA
- 115° viewing angle, uniform chromaticity profile
- Top-side solder connections
- Thermocouple attach point
- NEMA SSL-3 2011 standard flux bins
- UL-recognized component (E349212)



TABLE OF CONTENTS

Characteristics 2 Flux Characteristics, Standard Order Codes and Bins 2 Flux Characteristics, Standard Order Codes and Bins, 90 CRI...... 4 Flux Characteristics, Standard Order Codes and Bins, 80 CRI.....5 Relative Spectral Power Distribution . 6 Relative Luminous Flux vs. Junction Temperature 6 Electrical Characteristics7 Relative Luminous Flux vs. Current .. 7 Relative Chromaticity vs. Current and Performance Groups - Brightness 9 Performance Groups - Chromaticity.10 Cree EasyWhite Bins Plotted on the 1931 CIE Color Space11 Cree ANSI White Bins Plotted on the 1931 CIE Color Space12 Bin and Order Code Formats13 Mechanical Dimensions......13 Notes......14 Packaging.....15

Copyright © 2012 Cree, Inc. All rights reserved. The information in this document is subject to change without notice. Cree[®], the Cree logo and XLamp[®] are registered trademarks of Cree, Inc.



CHARACTERISTICS

Characteristics	Unit	Minimum	Typical	Maximum
Effective thermal resistance, junction to case	°C/W		2.5	
Viewing angle (FWHM)	degrees		115	
ESD classification (HBM per Mil-Std-883D)			Class 2	
DC forward current	mA		200	375
Reverse current	mA			0.1
Forward voltage (@ 200 mA, 85 °C)	V		37	
Forward voltage (@ 200 mA, 25 °C)	V		38.4	42
LED junction temperature	°C			150
Temperature coefficient of voltage	mV/°C		-21	

FLUX CHARACTERISTICS, STANDARD ORDER CODES AND BINS ($I_F = 200 \text{ mA}, T_J = 85 \text{ °C}$)

The following tables provide order codes for XLamp CXA1507 LEDs. For a complete description of the order code nomenclature, please reference Bin and Order Code Formats (page 13).

Color	сст	Base Order Codes Min. Luminous Flux @ 200 mA			2-	Step Order Code	4-Step Order Code		
Color	Range	Group	Flux (lm) @ 85 °C	Flux (lm) @ 25 °C*	Chromaticity Region		Chromaticity Region		
	5000K	G2	780	871	50H	CXA1507-0000-000N00G250H	50F	CXA1507-0000-000N00G250F	
	JUUUK	G4	840	938	эли	CXA1507-0000-000N00G450H	JUF	CXA1507-0000-000N00G450F	
		F4	730	815		CXA1507-0000-000N00F440H		CXA1507-0000-000N00F440F	
	4000K	G2	780	871	40H	CXA1507-0000-000N00G240H	40F	CXA1507-0000-000N00G240F	
		G4	840	938		CXA1507-0000-000N00G440H		CXA1507-0000-000N00G440F	
		F2	680	759		CXA1507-0000-000N00F235H		CXA1507-0000-000N00F235F	
EasyWhite	3500K	F4	730	815	35H	CXA1507-0000-000N00F435H	35F	CXA1507-0000-000N00F435F	
		G2	780	871		CXA1507-0000-000N00G235H		CXA1507-0000-000N00G235F	
	3000K	F2	680	759	30H	CXA1507-0000-000N00F230H	30F	CXA1507-0000-000N00F230F	
	2000K	F4	730	815	5011	CXA1507-0000-000N00F430H	50F	CXA1507-0000-000N00F430F	
		E4	635	709		CXA1507-0000-000N00E427H		CXA1507-0000-000N00E427F	
	2700K	F2	680	759	27H	CXA1507-0000-000N00F227H	27F	CXA1507-0000-000N00F227F	
		F4	730	815		CXA1507-0000-000N00F427H		CXA1507-0000-000N00F427F	

- Cree maintains a tolerance of ±7% on flux and power measurements, ±0.005 on chromaticity (CCx, CCy) measurements and a tolerance of ±2 on CRI measurements.
- Minimum CRI for standard color temperatures 0E8, 27F, 27H, 0E7, 30F, 30H, 0E6, 35F, 35H is 80.
- Minimum CRI for standard color temperatures 0E5, 40F, 40H, 0E3, 50F, 50H is 70.
- Typical CRI for standard color temperatures 0E5, 40F, 40H, 0E3, 50F, 50H is 75.
- * Flux values @ 25 °C are calculated and for reference only.

Copyright © 2012 Cree, Inc. All rights reserved. The information in this document is subject to change without notice. Cree®, the Cree logo and XLamp® are registered trademarks of Cree, Inc.



Color	CCT Range		Base Order Cod in. Luminous F @ 200 mA		Chromaticity Regions	Order Code
		Group	Flux (lm) @ 85 °C	Flux (lm) @ 25 °C*		
	5000K	G2	780	871	240 280 200 200	CXA1507-0000-000N00G20E3
	JUUUK	G4	840	938	3A0, 3B0, 3C0, 3D0	CXA1507-0000-000N00G40E3
		F4	730	815		CXA1507-0000-000N00F40E5
	4000K	G2	780	871	5A0, 5B0, 5C0, 5D0	CXA1507-0000-000N00G20E5
		G4	840	938		CXA1507-0000-000N00G40E5
		F2	680	759		CXA1507-0000-000N00F20E6
ANSI White	3500K	F4	730	815	6A0, 6B0, 6C0, 6D0	CXA1507-0000-000N00F40E6
		G2	780	871		CXA1507-0000-000N00G20E6
	3000K	F2	680	759	7A0, 7B0, 7C0, 7D0	CXA1507-0000-000N00F20E7
	JUUUK	F4	730	815	7A0, 7B0, 7C0, 7D0	CXA1507-0000-000N00F40E7
		E4	635	709		CXA1507-0000-000N00E40E8
	2700K	F2	680	759	8A0, 8B0, 8C0, 8D0	CXA1507-0000-000N00F20E8
		F4	730	815		CXA1507-0000-000N00F40E8

- Cree maintains a tolerance of ±7% on flux and power measurements, ±0.005 on chromaticity (CCx, CCy) measurements and a tolerance of ±2 on CRI measurements.
- Minimum CRI for standard color temperatures 0E8, 27F, 27H, 0E7, 30F, 30H, 0E6, 35F, 35H is 80.
- Minimum CRI for standard color temperatures 0E5, 40F, 40H, 0E3, 50F, 50H is 70.
- Typical CRI for standard color temperatures 0E5, 40F, 40H, 0E3, 50F, 50H is 75.
- Flux values @ 25 °C are calculated and for reference only.

FLUX CHARACTERISTICS, STANDARD ORDER CODES AND BINS, 90 CRI ($I_F = 200 \text{ mA}, T_J = 85 \text{ °C}$)

The following tables provide order codes for XLamp CXA1507 90 CRI minimum LEDs. For a complete description of the order code nomenclature, please reference Bin and Order Code Formats (page 13).

Color	сст	Base Order Codes Min. Luminous Flux @ 200 mA			2-	Step Order Code	4-Step Order Code		
Color	Range	Group	Flux (lm) @ 85 °C	Flux (lm) @ 25 °C*	Chromaticity Region		Chromaticity Region		
	3000K	D4	550	614	30H	CXA1507-0000-000N0UD430H	30F	CXA1507-0000-000N0UD430F	
	JUUUK	E2	590	659		CXA1507-0000-000N0UE230H		CXA1507-0000-000N0UE230F	
EasyWhite		C4	475	530		CXA1507-0000-000N0UC427H		CXA1507-0000-000N0UC427F	
	2700K	D2	510	569	27H	CXA1507-0000-000N0UD227H	27F	CXA1507-0000-000N0UD227F	
		D4	550	614		CXA1507-0000-000N0UD427H		CXA1507-0000-000N0UD427F	

Color	CCT Range		se Order Coo 1 Luminous F @ 200 mA		Chromaticity Regions	Order Code	
		Group	Flux (lm) @ 85 °C	Flux (lm) @ 25 °C*			
	2000//	D4 550 614			CXA1507-0000-000N0UD40E7		
	3000K	E2	590	659	7A0, 7B0, 7C0, 7D0	CXA1507-0000-000N0UE20E7	
ANSI White		C4	475	530		CXA1507-0000-000N0UC40E8	
	2700K	D2	510	569	8A0, 8B0, 8C0, 8D0	CXA1507-0000-000N0UD20E8	
		D4	550	614		CXA1507-0000-000N0UD40E8	

- Cree maintains a tolerance of ±7% on flux and power measurements, ±0.005 on chromaticity (CCx, CCy) measurements and a tolerance of ±2 on CRI measurements.
- Minimum CRI for high CRI color temperatures 0E8, 27F, 27H, 0E7, 30F, 30H is 90.
- * Flux values @ 25 °C are calculated and for reference only.

FLUX CHARACTERISTICS, STANDARD ORDER CODES AND BINS, 80 CRI ($I_F = 200 \text{ mA}, T_J = 85 \text{ °C}$)

The following tables provide order codes for XLamp CXA1507 80 CRI minimum LEDs. For a complete description of the order code nomenclature, please reference Bin and Order Code Formats (page 13).

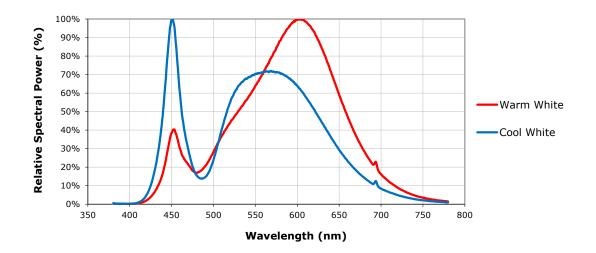
Color	сст	Base Order Codes Min. Luminous Flux CCT @ 200 mA			2-	Step Order Code	4-Step Order Code		
Color	Color Range Grou		Flux (lm) @ 85 °C	Flux (lm) @ 25 °C*	Chromaticity Region		Chromaticity Region		
		E4	635	709			CXA1507-0000-000N0HE450H		CXA1507-0000-000N0HE450F
	5000K	F2	680	759		CXA1507-0000-000N0HF250H	50F	CXA1507-0000-000N0HF250F	
EasyWhite		F4	730	815		CXA1507-0000-000N0HF450H		CXA1507-0000-000N0HF450F	
	4000K	F2	680	759		CXA1507-0000-000N0HF240H	105	CXA1507-0000-000N0HF240F	
	4000K	F4	730	815	40H	CXA1507-0000-000N0HF440H	40F	CXA1507-0000-000N0HF440F	

Color	сст		se Order Coo 1 Luminous F @ 200 mA		Chromaticity Regions	Order Code	
	Range	Group	Flux (lm) @ 85 °C	Flux (lm) @ 25 °C*			
		E4	635	709		CXA1507-0000-000N0HE40E3	
	5000K	F2	680	759	3A0, 3B0, 3C0, 3D0	CXA1507-0000-000N0HF20E3	
ANSI White		F4	730	815		CXA1507-0000-000N0HF40E3	
	4000K	F2	680	759		CXA1507-0000-000N0HF20E5	
	4000K		730	815	5A0, 5B0, 5C0, 5D0	CXA1507-0000-000N0HF40E5	

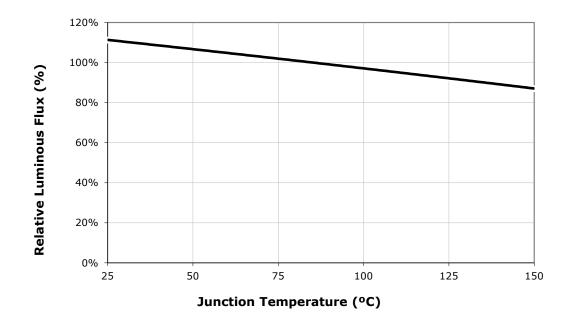
- Cree maintains a tolerance of ±7% on flux and power measurements, ±0.005 on chromaticity (CCx, CCy) measurements and a tolerance of ±2 on CRI measurements.
- Minimum CRI for high CRI color temperatures 0E5, 40F, 40H, 0E3, 50F, 50H is 80.
- * Flux values @ 25 °C are calculated and for reference only.



RELATIVE SPECTRAL POWER DISTRIBUTION (I_F = 200 mA, $T_1 = 85 \text{ °C}$)

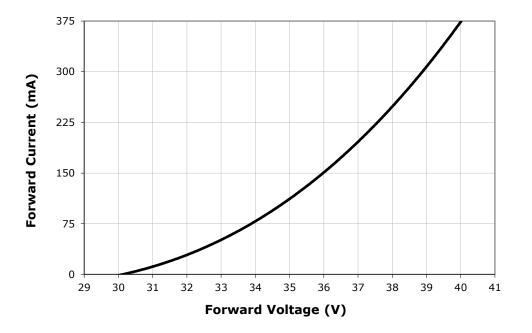


RELATIVE LUMINOUS FLUX VS. JUNCTION TEMPERATURE (I_F = 200 mA)

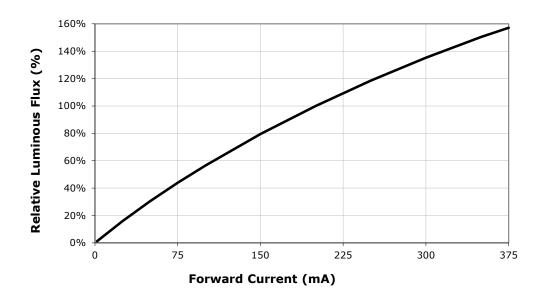




ELECTRICAL CHARACTERISTICS (T₁ = 85 °C)

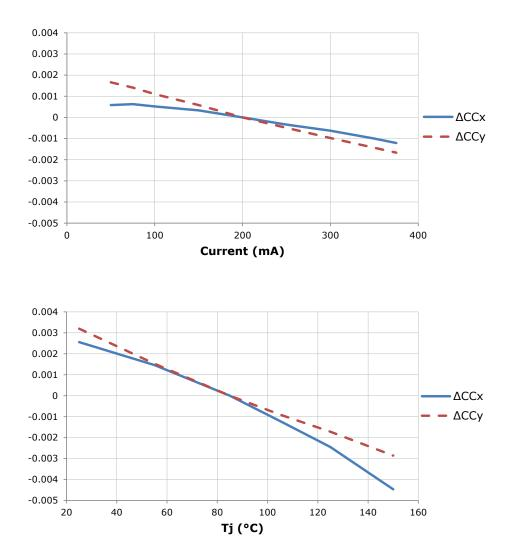


RELATIVE LUMINOUS FLUX VS. CURRENT (T₁ = 85 °C)



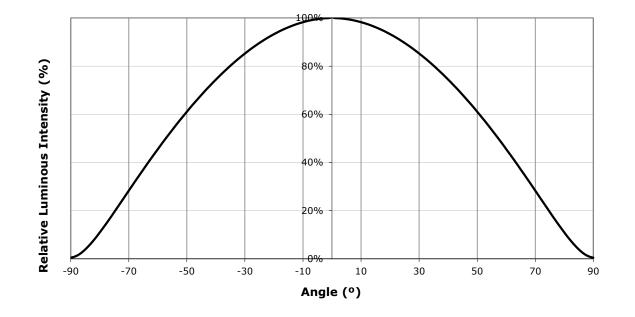


RELATIVE CHROMATICITY VS. CURRENT AND TEMPERATURE (3000K, 80 CRI)





TYPICAL SPATIAL DISTRIBUTION



PERFORMANCE GROUPS - BRIGHTNESS ($I_F = 200 \text{ mA}$, $T_J = 85 \text{ °C}$)

XLamp CXA1507 LEDs are tested for luminous flux and placed into one of the following bins.

Group Code	Min. Luminous Flux @ 200 mA	Max. Luminous Flux @ 200 mA
C4	475	510
D2	510	550
D4	550	590
E2	590	635
E4	635	680
F2	680	730
F4	730	780
G2	780	840
G4	840	900



PERFORMANCE GROUPS - CHROMATICITY (T₁ = 85 °C)

XLamp CXA1507 LEDs are tested for chromaticity and placed into one of the regions defined by the following bounding coordinates.

EasyWhi	te Color Tei	nperatures	– 4-Step		EasyWhi	te Color Ter	nperatures	– 2-Step
Code	ССТ	x	У		Code	ССТ	x	У
		0.3407	0.3459				0.3429	0.3507
50F	5000K	0.3415	0.3586		50H	50001/	0.3434	0.3571
50F	5000K	0.3499	0.3654		501	5000K	0.3475	0.3604
		0.3484	0.3521				0.3469	0.3539
		0.3744	0.3685				0.3784	0.3741
40F	4000K	0.3782	0.3837		40H	40001/	0.3804	0.3818
40F	4000K	0.3912	0.3917		408	4000K	0.3867	0.3857
		0.3863	0.3758				0.3844	0.3778
		0.3981	0.3800		35H	3500K	0.4030	0.3857
35F	3500K	0.4040	0.3966				0.4061	0.3941
225		0.4186	0.4037				0.4132	0.3976
		0.4116	0.3865				0.4099	0.3890
		0.4242	0.3919				0.4291	0.3973
30F	3000K	0.4322	0.4096		30H	20001/	0.4333	0.4062
306	3000K	0.4449	0.4141		300	3000K	0.4395	0.4084
		0.4359	0.3960				0.4351	0.3994
		0.4475	0.3994				0.4528	0.4046
27F	2700K	0.4573	0.4178		2711	27001/	0.4578	0.4138
2/F	2700K	0.4695	0.4207		27H	2700K	0.4638	0.4152
		0.4586	0.4021				0.4586	0.4060

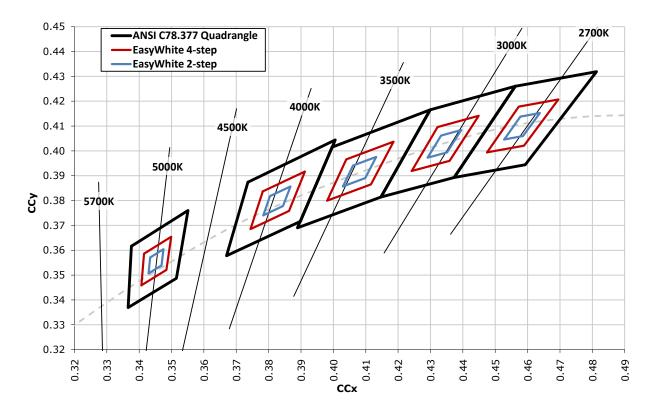
	ANS	White B	ins			ANS	I White B	ins			ANSI White Bins			
Code	ССТ	Bin Code	x	У	Code	ССТ	Bin Code	x	У	Code	ССТ	Bin Code	x	У
			.3371	.3490				.3670	.3578				.3889	.3690
		3A0	.3451	.3554			5A0	.3702	.3722			6A0	.3941	.3848
		SAU	.3440	.3427			SAU	.3825	.3798			6AU	.4080	.3916
			.3366	.3369				.3783	.3646				.4017	.3751
			.3376	.3616				.3702	.3722				.3941	.3848
		3B0	.3463	.3687	055	4000K	5B0	.3736	.3874		3500К	6B0	.3996	.4015
			.3451	.3554				.3869	.3958				.4146	.4089
052	FOOOK		.3371	.3490				.3825	.3798	050			.4080	.3916
0E3	5000K		.3463	.3687	0E5			.3825	.3798	0E6		6.00	.4080	.3916
		3C0	.3551	.3760				.3869	.3958				.4146	.4089
		300	.3533	.3620			5C0	.4006	.4044			6C0	.4299	.4165
			.3451	.3554				.3950	.3875				.4221	.3984
			.3451	.3554				.3783	.3646				.4017	.3751
		200	.3533	.3620			500	.3825	.3798			(D)	.4080	.3916
		3D0	.3515	.3487			5D0	.3950	.3875			6D0	.4221	.3984
			.3440	.3427				.3898	.3716				.4147	.3814



С

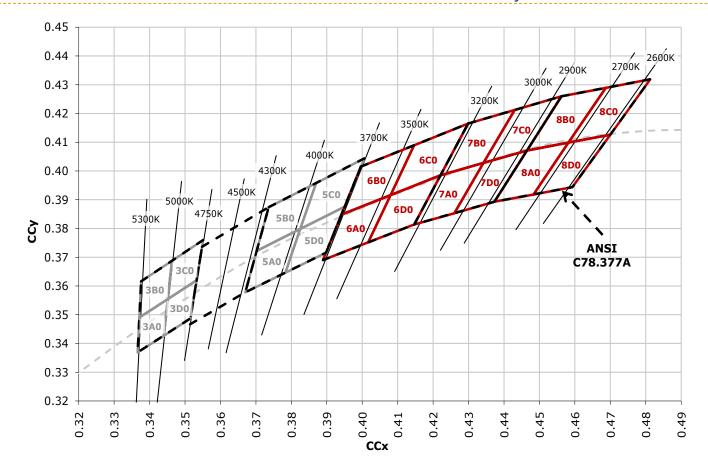
	ANS	I White B	ins				ANS	I White I	Bins	
Code	ССТ	Bin Code	x	У		Code	ССТ	Bin Code	x	У
			.4147	.3814					.4373	.3893
		7A0	.4221	.3984			2700К	8A0	.4465	.4071
		740	.4342	.4028					.4582	.4099
			.4259	.3853					.4483	.3919
			.4221	.3984					.4465	.4071
		7B0	.4299	.4165		0E8		8B0	.4562	.4260
			.4430	.4212					.4687	.4289
057	20001/		.4342	.4028					.4582	.4099
0E7	3000K	700	.4342	.4028					.4582	.4099
			.4430	.4212				8C0	.4687	.4289
		7C0	.4562	.4260				800	.4813	.4319
			.4465	.4071					.4700	.4126
			.4259	.3853					.4483	.3919
		700	.4342	.4028				000	.4582	.4099
		7D0	.4465	.4071				8D0	.4700	.4126
			.4373	.3893					.4593	.3944

CREE EASYWHITE BINS PLOTTED ON THE 1931 CIE COLOR SPACE ($T_1 = 85 \text{ °C}$)



Copyright © 2012 Cree, Inc. All rights reserved. The information in this document is subject to change without notice. Cree®, the Cree logo and XLamp® are registered trademarks of Cree, Inc.





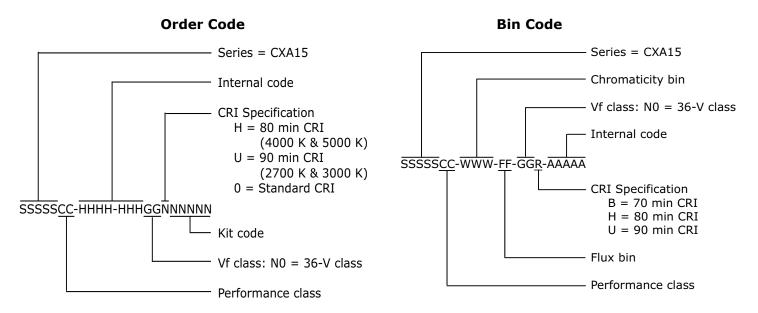
CREE ANSI WHITE BINS PLOTTED ON THE 1931 CIE COLOR SPACE ($T_1 = 85 \text{ °C}$)



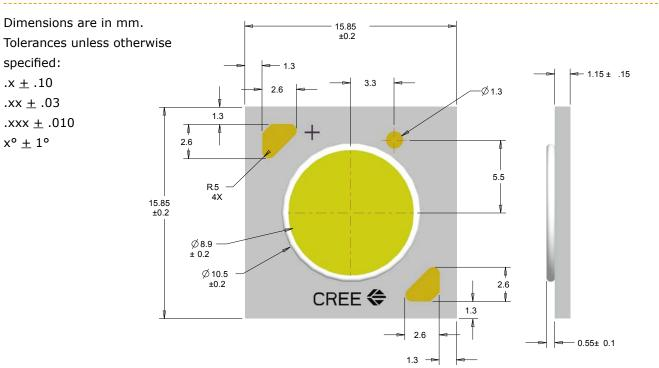


BIN AND ORDER CODE FORMATS

Bin codes and order codes are configured as follows:



MECHANICAL DIMENSIONS





NOTES

Lumen Maintenance Projections

Cree now uses standardized IES LM-80-08 and TM-21-11 methods for collecting long-term data and extrapolating LED lumen maintenance. For information on the specific LM-80 data sets available for this LED, refer to the public LM-80 results document at www.cree.com/xlamp_app_notes/LM80_results.

Please read the XLamp Long-Term Lumen Maintenance application note at www.cree.com/xlamp_app_notes/lumen_ maintenance for more details on Cree's lumen maintenance testing and forecasting. Please read the XLamp Thermal Management application note at www.cree.com/xlamp_app_notes/thermal_management for details on how thermal design, ambient temperature, and drive current affect the LED junction temperature.

UL Recognized Component

Level 4 enclosure consideration. The LED package or a portion thereof has been investigated as a fire and electrical enclosure per ANSI/UL 8750.

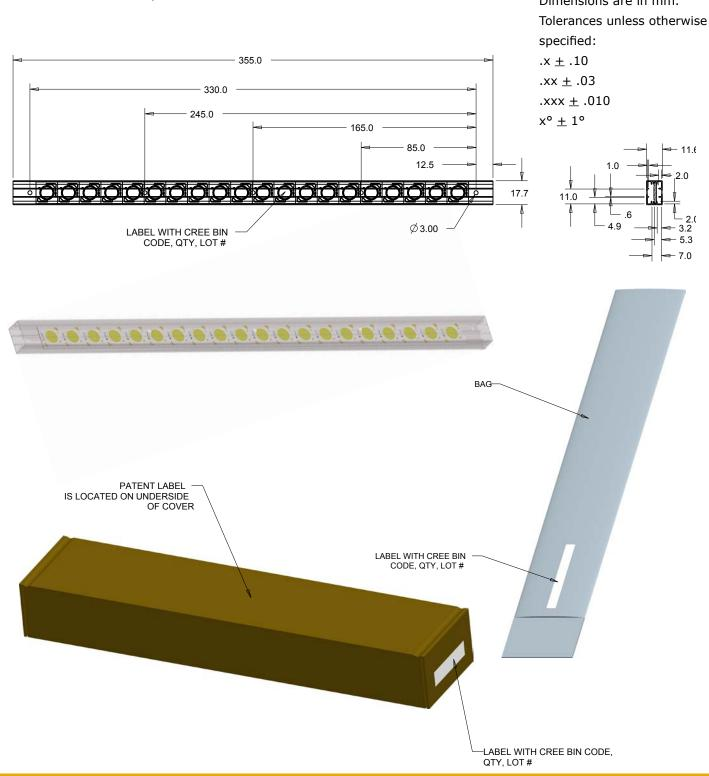
Vision Advisory Claim

Users should be cautioned not to stare at the light of this LED product. The bright light can damage the eye.



PACKAGING

Cree CXA1507 LEDs are packaged in tubes of 20, which are then combined in boxes of 5 tubes, or 100 LEDs. Boxes of 100 LEDs are of the same performance bin. Dimensions are in mm.



Copyright © 2012 Cree, Inc. All rights reserved. The information in this document is subject to change without notice. Cree®, the Cree logo and XLamp® are registered trademarks of Cree, Inc.